CIDAN INVESTMENTS LIMITED



WEEKLY MARKET REVIEW FOR WEEK ENDING February 23, 2024

MACROECONOMIC INDICATORS

MINEROECONOMIC INDICATIONS	
Q3, 2023 Real GDP Growth	2.0%
Average Real GDP Growth for 2023	2.8%
2024 Projected Real GDP Growth	2.8%
BoG Policy Rate	29.0%
Weekly Interbank Interest Rate	28.85%
Inflation for January, 2024	23.5%
End Period Inflation Target – 2024	15.0%
Budget Deficit (% GDP) – Sep, 2023	2.5%
2024 Budget Deficit Target (%GDP)	3.0%
Public Debt (billion GH¢) – Sep, 2023	567.3
Debt to GDP Ratio – Sep, 2023	66.4%

STOCK MARKET REVIEW

The Ghana Stock Exchange closed lower for the week on the back of price decrease by 1 counter. The decrease was hugely offset by the gains of the 4 week-end advancers as indicated in the price movers table below The GSE Composite Index (GSE-CI) lost 0.39 points (-0.01%) for the week to close at 3,185.18 points, reflecting a year-to-date (YTD) gain of 1.76%. The GSE Financial Stocks Index (GSE-FI) also lost 2.48 points (-0.13%) for the week to close at 1,922.90 points, reflecting a year-to-date (YTD) gain of 1.12%.

Market capitalization decreased by 0.20% to close the week at GH¢74,606.11 million, from GH¢74,758.17 million at the close of the previous week. This reflects a YTD gain of 0.96%.

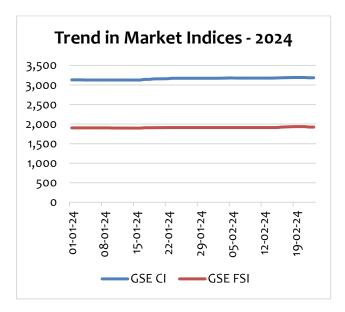
The week recorded a total of 733,867 shares valued at GH¢871,017.85 changing hands, compared with 7,914,042 shares, valued at GH¢10,114,734.63 in the preceding week.

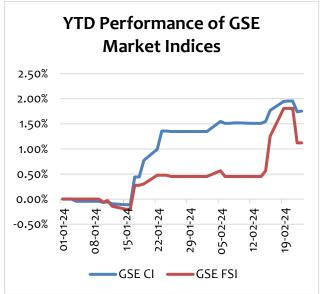
MTNGH dominated both volume and value of trades for the week, accounting for 32.43% and 38.26% of shares traded respectively.

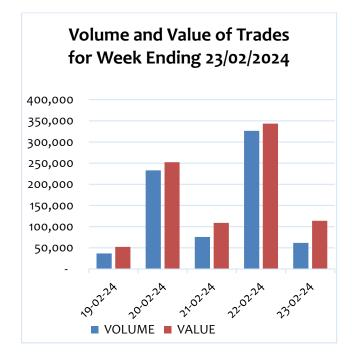
The market ended the week with 4 growers and 1 decliner as indicated in the table below.

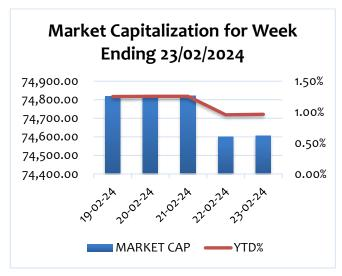
Price Movers for the Week				
Equity	Opening Price	Closing Price	Gain/Loss (%)	
DASPHARMA	0.33	0.38	▲ 15.15%	
ABG	3.70	4.05	▲ 9.46%	
GLD	239.70	245.80	▲ 2.54%	
FML	3.30	3.35	▲ 1.52%	
ETI	0.16	0.15	▼6.25%	

Source: Ghana Stock Exchange

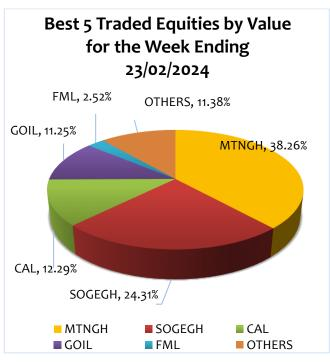














CURRENCY MARKET

The Cedi continued its downward trend against the USD for the week. It traded at GH¢12.3877/\$, compared with GH¢12.2064/\$ at week open, reflecting w/w and YTD depreciations of 1.46% and 4.10% respectively. This compares with a loss of 22.13% a year ago.

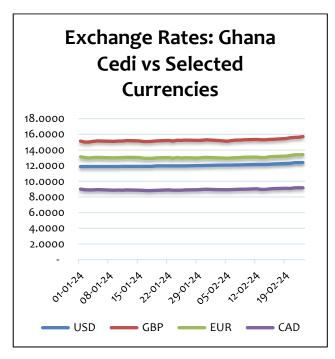
The Cedi also declined against the GBP for the week. It traded at GH¢15.7058/£, compared with GH¢15.3697/£ at week open, reflecting w/w and YTD losses of 2.14% and 3.64% respectively. This compares with a depreciation of 21.71% a year ago.

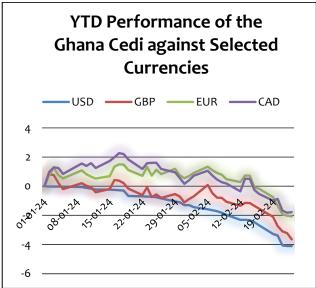
The Cedi retreated against the Euro for the week. It traded at $GH \ 13.4031/\epsilon$, compared with $GH \ 15.00/\epsilon$ at week open, reflecting w/w and YTD depreciations of 1.89% and 2.06% respectively. This compares with a depreciation of 21.33% a year ago.

The Cedi also depreciated against the Canadian Dollar at week end. It opened at $GH\zeta9.0586/C\xi$ but closed at $GH\zeta9.1745/C\xi$, reflecting w/w and YTD losses of 1.26% and 1.78% respectively. This compares with a depreciation of 21.68% a year ago.

Weekly Interbank Foreign Exchange Rates					
Currency Pair	Year Open	Week Open	Week Close	Change%	YTD %
	01-01-24	19-02-24	23-02-24		
USD/GHS	11.8800	12.2064	12.3877	V 1.46	7 4.10
GBP/GHS	15.1334	15.3697	15.7058	V 2.14	₹3.64
EUR/GHS	13.1264	13.1500	13.4031	▼ 1.89	V 2.06
CAD/GHS	9.0112	9.0586	9.1745	V 1.26	V 1.78

Source: Bank of Ghana





GOVERNMENT SECURITIES MARKET

Government raised a sum of GH&6,970.08 million for the week across the 91-Day, 182-Day and 364-Day Treasury Bills. This compared with GH&5,671.81 million raised in the previous week.

The 91-Day Bill settled at 27.28% p.a. from 27.89% p.a. last week whilst the 182-Day Bill settled at 29.75% p.a. from 30.39% p.a. last week. The 364-Day Bill settled at 30.30% p.a. from 30.90% p.a. last week.

The tables below highlight primary market activity at close of the week.

Security	Year Open	Previous Yield %	Current Yield %	WoW Chg (%)	YTD Chg (%)
	01-01-24	20-02-24	23-02-24		
91 Day TB	29.24	27.89	27.28	▼ 2.19	▼6.70
182 Day TB	31.88	30.39	29.75	▼ 2.13	▼ 6.69
364 Day TB	32.49	30.90	30.30	▼ 1.94	▼6.73

Source: Bank of Ghana

The Ghana Market Summary					
	Current	Previous	Change		
Bid (GH¢' M)	6,970.08	5,671.81	▲ 22.89%		
Issuance (GH¢' M)	6,970.08	5,671.81	▲ 22 . 89%		
Target (GH¢' M)	6,268	4,865	▲ 28.84%		
Maturity (GH¢' M)	3,979.57	4,147.14	7 4.04%		
Target coverage ratio	1.11	1.17	na		
Maturity coverage ratio	1.75	1.37	na		
Bid / Cover ratio	1.00	1.00	na		

Source: Bank of Ghana

COMMODITY MARKET

Oil prices fell nearly 3% after a U.S. central bank policymaker indicated interest rate cuts could be delayed by at least two more months. Brent futures traded at US\$81.62 a barrel, compared to US\$83.47 at week open, reflecting w/w loss and YTD appreciation of 2.22% and 5.94% respectively.

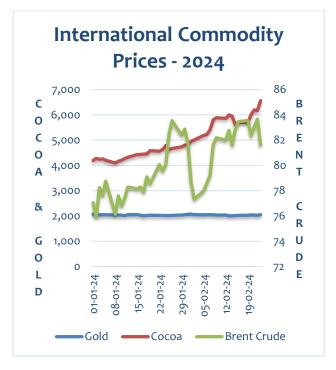
Gold prices rose in Asian trade, extending a recent rebound as the dollar retreated in anticipation of more cues on U.S. interest rates. Gold settled at US\$2,049.40, from US\$2,024.10 last week, reflecting w/w gain and YTD depreciation of 1.25% and 1.08% respectively.

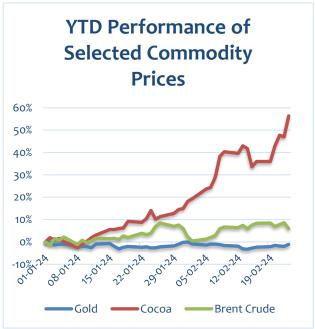
The price of Cocoa went up for the week. Cocoa traded at US\$6,562.00 per tonne on Friday, from US\$5,706.00 last week, reflecting w/w and YTD appreciations of 15.00% and 56.39% respectively.

International Commodity Prices

Commodities	Year Open	Week Open	Week Close	Chg%	YTD %
	01-01-24	19-02-24	23-02-24		
Brent crude					
oil (USD/bbl)	77.04	83.47	81.62	72.22	▲ 5.94
Gold (USD/t					
oz.)	2,071.80	2,024.10	2,049.40	▲ 1.25	₹1.08
Cocoa					
(USD/MT)	4,196.00	5,706.00	6,562.00	▲ 15.00	▲ 56.39

Source: www.investing.com





BUSINESS TERM OF THE WEEK

Terminal Value (TV): Terminal value (TV) is the value of an asset, business, or project beyond the forecasted period when future cash flows can be estimated. Terminal value assumes a business will grow at a set growth rate forever after the forecast period.

Source: https://www.investopedia.com/terms/t/terminalvalue.asp

ABOUT CIDAN

CIDAN Investments Limited is an investment and fund management company licensed by the Securities & Exchange Commission (SEC) and the National Pensions Regulatory Authority (NPRA).

RESEARCH TEAM

Name: Ernest Tannor

Email: etannor@cidaninvestments.com

Tel: +233 (o) 20 881 8957

Name: Moses Nana Osei-Yeboah

Email: moyeboah@cidaninvestments.com

Tel: +233 (0) 24 499 0069

Name: Julian Sapara-Grant

Email: jsgrant@cidaninvestments.com

Tel: +233 (0) 20 821 2079

CORPORATE INFORMATION

CIDAN Investments Limited CIDAN House House No. 261

Haatso, North Legon – Accra Tel: +233 (0) 27 690 0011/ 55 989 9935

Fax: +233 (0)30 254 4351

Email: info@cidaninvestments.com
Website: www.cidaninvestments.com

Disclaimer: The contents of this report have been prepared to provide you with general information only. Information provided on and available from this report does not constitute any investment recommendation.

The information contained herein has been obtained from sources that we believe to be reliable, but its accuracy and completeness are not guaranteed.